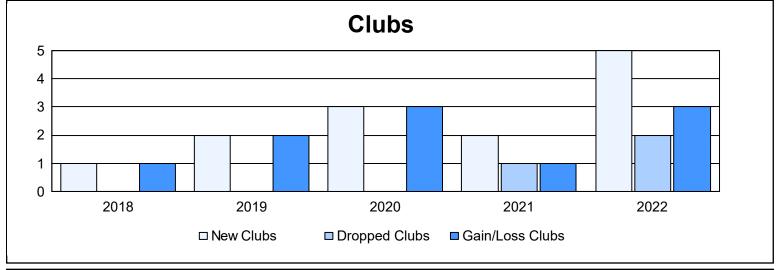
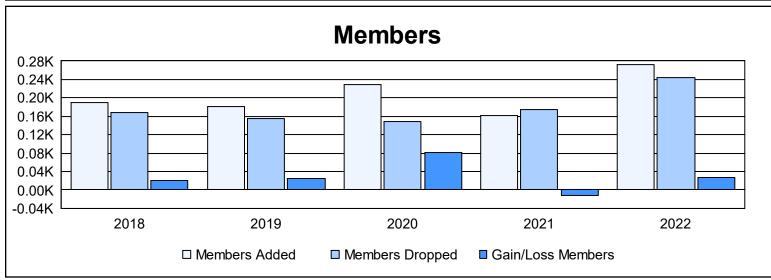
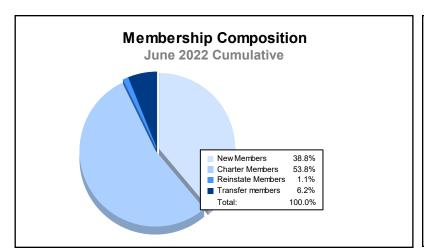
District J 1

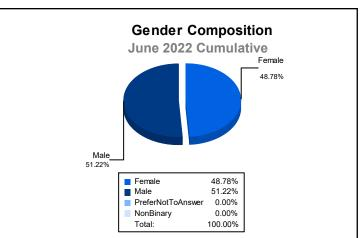
As of June 2022 Cumulative

Year	New Clubs	Dropped Clubs	Gain/ Loss Clubs	New Members	Charter Members	Reinstate Members	Transfer Members	Total Member Added	Total Members Dropped	Gain/ Loss Members
2017-2018	1	0	1	129	44	7	9	189	169	20
2018-2019	2	0	2	122	51	7	1	181	156	25
2019-2020	3	0	3	141	67	1	20	229	148	81
2020-2021	2	1	1	109	35	7	11	162	174	-12
2021-2022	5	2	3	106	147	3	17	273	245	28
Average	3	1	2	121	69	5	12	207	178	28









MBR0065 Page 2 of 2 3/8/2023 9:27:24AM